



Presentation

Stéphane Boujnah, CEO and Chairman of the Managing Board





2021 strong revenue growth, driven by solid organic performance of non-volume related activities and significant contribution from acquisitions

€1,299 million
Revenue and income

+46.9% reported



- Revenue grew +3.3 % like-for-like at constant currencies driven by a solid organic performance of nonvolume related activities
- Significant contribution of the Borsa Italiana Group for €337.7 million for 8 months of consolidation
- Non-volume related revenue represented 55% of total revenue and covered 131% of costs excluding D&A

€752.8 million EBITDA

+44.8% reported

58.0% EBITDA margin



- Robust EBITDA margin at 58.0%, down -0.8pts, due to implementation costs
- Like-for-like at constant currencies EBITDA grew +3.7% and margin was at 59.7% (+0.2pts)
- 2021 cost guidance overachieved
- First synergies from the Borsa
 Italiana Group integration delivered
 (€10.1 million)

€5.35 Adjusted¹) EPS

+17.2% reported



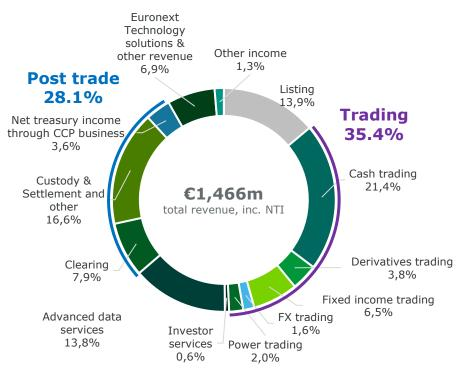
- Adjusted net income up +47.9% to €514.3 million
- Reported net income, share of the group, up +31.0% to €413.3 million
- Income tax rate at 27.3%
- Proposed dividend of €1.93 per share

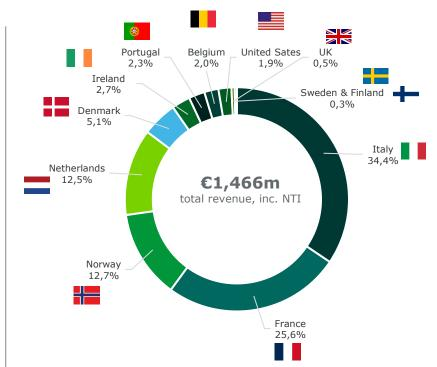


Significantly more diversified business profile and enhanced geographical footprint

PRO FORMA REVENUE BREAKDOWN

PRO FORMA REVENUE GEOGRAPHICAL BREAKDOWN









Euronext, the leading diversified pan-European market infrastructure

#1 equity listing venue in Europe

c.2,000 listed companies

€6.9 trillion in market cap

Record year 2021 with 212 new equity listings

#1 debt listing venue globally

52,000+ total number of bonds listed

Leading fixed-income trading platform MTS

Leading multi-asset class clearing house

91m+ contracts cleared³

#1 cash trading venue in Europe

25% of shares traded in the European region in 2021

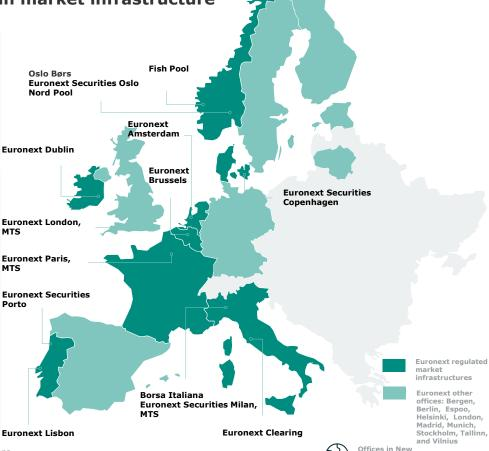
Cash ADV: €11.8 billion

#1 ETF listing venue in Europe

c.3,500 ETFs listed

3rd largest CSD network

c.€6.5 trillion in assets under custody at Euronext Securities





Data as of December 2021, aggregated figures with Borsa Italiana

1) Borsa Italiana regulated markets will migrate to Optiq® in 2023, pending regulatory approval

2) As of 31 December 2021, including shares, derivatives and bond-retail contracts

Euronext's strategic plan Growth for Impact 2024 launched in 2021











2024E targets

Revenue

+3% to 4% CAGR_{2020PF-2024e}

EBITDA

+5% to 6% CAGR_{2020PF-2024e}

- Solely based on organic growth, excluding any new M&A contributions and driven by higher growth expected in non-volume related activities
- Including €100 million of run-rate pre-tax synergies from the integration of the Borsa Italiana Group
- Updated target of €150 million of cumulated implementation costs (-€10 million vs previously announced target in November 2021)

Unchanged capital allocation policy

Capex

3% to 5% of revenue

Dividend policy

50% of reported net income



Continued deployment of our ESG strategy



"FIT FOR 1.5"

Committing to the alignment of our own emissions with a **1.5-degree trajectory**, the most demanding climate ambition, under the **Science-Based Targets** initiative

Strengthening the ESG products offering

Growing the blue-chip ESG index franchise with the CAC40® ESG, MIB® ESG, AEX® ESG and OBX® ESG

New sustainability linked bonds

Empowering our people

200+ employees trained to climate change issues

600+ participants in diversity day

Gender diversity targets reached

Helping our clients in their ESG journey

Set for go-live of the migration to the new **Green Core Data Centre** on 6 June 2022 Founding member of the **Sustainable Trading initiative**

SBTi1-aligned

emission reduction targets. Final targets to be announced in June 2022



At least 42% reduction of Scope 1 and 2 emissions by 2030 compared to 2020

Scope 3 travel emissions to be reduced by at least 42.6% by 2030 compared to 2019

By 2027, suppliers responsible for 2/3 of Euronext emissions will have set targets on Scope 1 and Scope 2 emissions aligned with SBTi





Strong Q1 2022 performance driven by growth in non-volume related businesses and trading activities, cost control and integration of the Borsa Italiana Group

€395.7 million
Revenue and income

+6.0% pro forma



- Double-digit reported growth (+58.8%, +€146.6 million)
- Strong trading activity on all asset classes
- Resilient listing activity despite high volatility, with 22 listings, confirming the n°1 listing venue position in Europe
- Robust performance of non-volume related activity, representing 55% of total revenue

€252.2 million Adjusted EBITDA

+11.4% pro forma

63.7% Adjusted EBITDA margin



- Double-digit reported growth (+66.8%, +€101.0 million)
- Continued costs discipline with underlying operating expenses, excluding D&A, down -2.2% pro forma to €143.6 million
- Successful ongoing integration of the Borsa Italiana Group with delivery of planned synergies

€1.54 Adjusted¹) EPS

+7.3% reported



- Adjusted net income up +50.3% to €164.4 million
- Reported net income, share of the group, up +46.5% to €143.8 million.
- Reported net income up +10.9% pro forma
- Low income tax rate at 26.1% due to a one-off tax credit



Strong momentum in the delivery of integration plans and synergies

€15.2m

run-rate synergies delivered since April 2021 €31.4 million of cumulated non-recurring implementation costs incurred at the end Q1 2022

2024

Confirmed go-live of Euronext new Core Data Centre on 6 June 2022, unlocking the first business development synergies. Successful roll-out of the client installation at Euronext's new Core Data Centre in Bergamo, Italy. Connectivity tests with clients confirmed that Euronext is on track to go live with the migration as planned.

KEY PROJECTS TIMELINE

Migrate Euronext Core Data Centre to Bergamo

Bring Italian cash equities and derivatives markets to Optiq®

Euronext Clearing to offer clearing services to all Euronext markets





Cost guidances upgraded thanks to continued strong cost discipline and efficient integration

Upgraded 2022 cost guidance

-€10.0m Underlying costs expected in 2022



€612 million underlying costs expected in 2022 (vs. €622 million from February guidance)

Upgraded 2024 implementation cost guidance

-€10.0m
Implementation costs expected by 2024



€150 million of cumulated implementation costs in 2024 (vs. €160 million from November 2021 guidance)



Cash flow generation and liquidity position

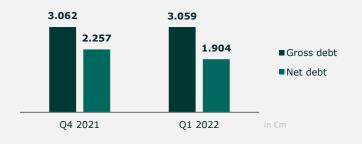
CASH FLOW GENERATION



Q1 2022 adjusted EBITDA to net operating cash flow conversion rate impacted by:

- Higher positive changes in working capital
- Excluding the impact on working capital from Nord Pool and Euronext Clearing (formerly CC&G) CCP activities, net operating cash flow accounted for 84% of adjusted EBITDA

DEBT AND LEVERAGE

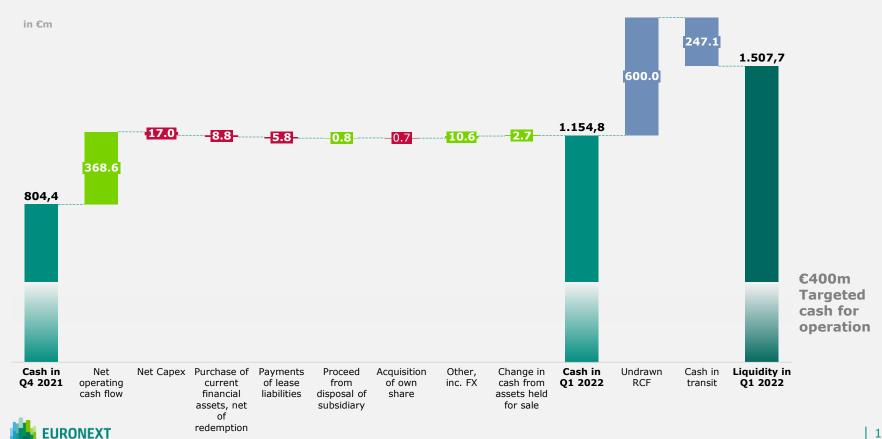




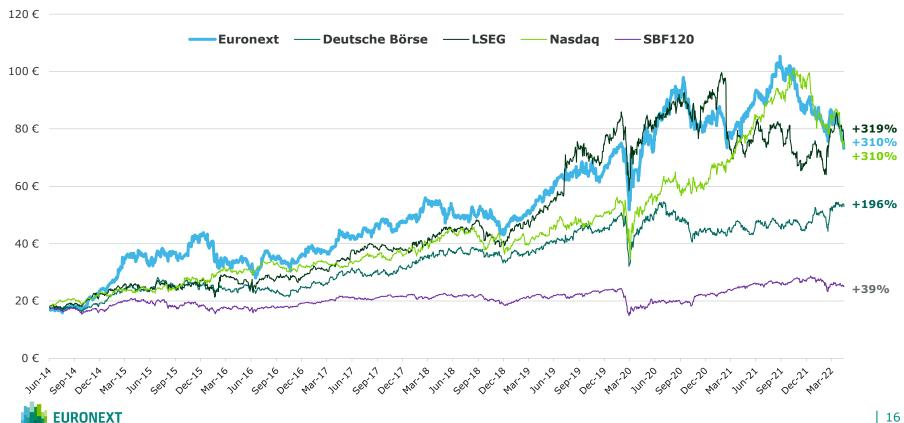
- Net debt to reported EBITDA¹⁾ ratio at 2.3x (vs 2.6x in Q4 2021)
- Weighted average life to maturity of 8.6 years
- Euronext outlook upgraded by S&P to 'Positive', 'BBB' rating affirmed



Liquidity



Euronext share price evolution since IPO



DISCLAIMER

This presentation is for information purposes only and is not a recommendation to engage in investment activities. The information and materials contained in this presentation are provided 'as is' and Euronext does not warrant as to the accuracy, adequacy or completeness of the information and materials and expressly disclaims liability for any errors or omissions. This presentation contains materials produced by third parties and this content has been created solely by such third parties with no creative input from Euronext. It is not intended to be and shall not constitute in any way a binding or legal agreement, or impose any legal obligation on Euronext. All proprietary rights and interest in or connected with this publication shall vest in Euronext. No part of it may be redistributed or reproduced without the prior written permission of Euronext.

This presentation may include forward-looking statements, which are based on Euronext's current expectations and projections about future events. By their nature, forward-looking statements involve known and unknown risks, uncertainties, assumptions and other factors because they relate to events and depend on circumstances that will occur in the future whether or not outside the control of Euronext. Such factors may cause actual results, performance or developments to differ materially from those expressed or implied by such forward-looking statements. Accordingly, no undue reliance should be placed on any forward-looking statements. Forward-looking statements speak only as at the date at which they are made. Euronext expressly disclaims any obligation or undertaking to update, review or revise any forward-looking statements contained in this presentation to reflect any change in its expectations or any change in events, conditions or circumstances on which such statements are based unless required to do so by applicable law.

Financial objectives are internal objectives of the Company to measure its operational performance and should not be read as indicating that the Company is targeting such metrics for any particular fiscal year. The Company's ability to achieve these financial objectives is inherently subject to significant business, economic and competitive uncertainties and contingencies, many of which are beyond the Company's control, and upon assumptions with respect to future business decisions that are subject to change. As a result, the Company's actual results may vary from these financial objectives, and those variations may be material.

Efficiencies are net, before tax and on a run-rate basis, ie taking into account the full-year impact of any measure to be undertaken before the end of the period mentioned. The expected operating efficiencies and cost savings were prepared on the basis of a number of assumptions, projections and estimates, many of which depend on factors that are beyond the Company's control. These assumptions, projections and estimates are inherently subject to significant uncertainties and actual results may differ, perhaps materially, from those projected. The Company cannot provide any assurance that these assumptions are correct and that these projections and estimates will reflect the Company's actual results of operations

Euronext refers to Euronext N.V. and its affiliates. Information regarding trademarks and intellectual property rights of Euronext is located at https://www.euronext.com/terms-use.

© 2022, Euronext N.V. - All rights reserved.





INVESTOR RELATIONS

Aurélie Cohen, Chief Communications and Investor Relations Officer

Clément Kubiak, Investor Relations Manager

Judith Stein, Investor Relations Officer

ir@euronext.com

+33 1 70 48 24 27

www.euronext.com/en/investor-relations







