
EURONEXT EXPANDS FEDERAL MODEL WITH ACQUISITION OF IRISH STOCK EXCHANGE





MAIN SPEAKERS



Stéphane Boujnah

Chief Executive Officer & Chairman of the Managing Board of Euronext



Deirdre Somers

Chief Executive Officer of the Irish Stock Exchange

1

EURONEXT TO ACQUIRE THE IRISH STOCK EXCHANGE AND EXPAND ITS FEDERAL MODEL

A step to continue the construction of a major European global exchange player

- Acquisition of 100% of the shares and voting rights of the Irish Stock Exchange (ISE) by Euronext: ISE is the #1 pool of liquidity for Irish equities (51 listed companies, c. €122bn total equity market capitalisation), the #1 debt listing venue globally (30,000+ securities and listings from 90 countries) and the #1 fund listing venue globally (5,242 Investment Funds Securities and 227 ETFs)¹⁾
- Major milestone in the expansion of Euronext's federal model, with Ireland becoming the 6th core European country, while enhancing Euronext's post-Brexit strategic positioning as an open and international venue
- Strengthening of Euronext's profile with the addition of highly complementary and leading activities in debt, funds and ETFs listings
- Significant growth and development opportunities for ISE, by joining Euronext's federal model

Key transaction highlights				
Optimised deal structure	 Transaction of €137m²⁾ for 100% of the shares and voting rights of the Irish Stock Exchange (ISE) Optimisation of the balance sheet structure while retaining financial flexibility, with a transaction fully financed by debt (pro forma net leverage of c.0.5x LTM as of September 2017) Closing expected in Q1 2018, subject to regulatory approvals 			
Significant value creation for shareholders	 Additional growth and cross-selling opportunities for the combined group, leveraging on ISE's integration in Euronext pan- European network Estimated pre-tax run-rate operating cost synergies of €6m Expected return on capital employed above cost of capital in year 3, in line with the Group's M&A discipline Recurring earnings accretion in 1st year 			
Integrated governance	 Deirdre Somers (CEO of ISE) to join Euronext's Managing Board³⁾ with group-wide responsibility for Debt, Funds and ETF listings Proposal for the Chairman of ISE to join Euronext's Supervisory Board³⁾ 			
	,,,,,,,, .			

THE IRISH STOCK EXCHANGE AT A GLANCE Irish 📕 Stock Exchange

Key features	 Based in Dublin, and established in 1995 when ISE demerged from the London Stock Exchange. ISE was demutualised in April 2014 to form a Public Limited Company and employs 135 people ISE is the #1 pool of liquidity for Irish equities, the #1 debt listing venue globally and the #1 fund listing venue globally¹, and operates 5 listing markets
Business	 Focused on debt, funds and ETF listing proposition while retaining its position as the dominant market for Irish cash equities: Debt: #1 global debt listing venue¹⁾ Traded markets: #1 pool of liquidity for Irish equities Corporate listing: Attractive listing venue for both large cap and SME issuers Funds: A leading fund listing venue, globally #1 by funds listed¹⁾

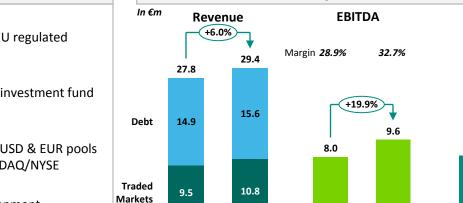
ISE's 5 listing markets		
Main Securities Market (MSM)	In €m	F
 Issuers listing debt, equity, funds & ETFs on an EU regulated market 		Γ
Global Exchange Market (GEM)		27.8
 Banks, companies & sovereigns listing debt and investment fund managers listing funds or ETFs 		
Atlantic Securities Market (ASM)	Debt	14.9
 Multi-national corporations that intend to raise USD & EUR pools of capital, and attain dual listing on ISE and NASDAQ/NYSE 		
Enterprise Securities Market (ESM)	Traded	9.5
 High growth companies in early stages of development 	Markets	9.5
 European Wholesale Securities Market (EWSM) (80% stake²⁾) 	Funds	3.4
 Wholesale-denominated debt securities market 		

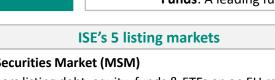
EBITDA Net income Revenue +6.0% Margin 28.9% 32.7% 29.4 8 +19.9% +19.3% 15.6 9.6 8.0 6.7 8.0 10.8 3.1 2015 2015 2016 2015 2016 2016

Key financials

WFE Statistics, 'Funds' include Investment Funds and ETFs – October 2017

2) Remaining 20% owned by Malta Stock Exchange



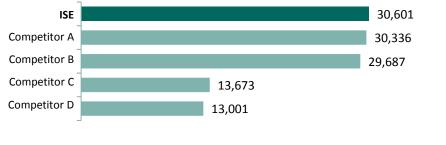


1)



ISE: THE WORLD'S LEADING VENUE FOR DEBT AND FUND LISTING



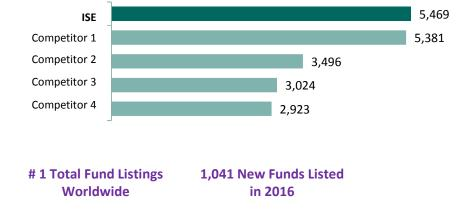


#1 for international debt listings worldwide

#1 Total Debt Listings Worldwide



#1 for international fund listings worldwide



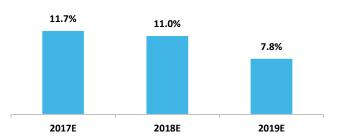


Source: Statistics as of October 2017, 'Funds' include Investment Funds and ETFs, World Federation of Exchanges. Those figures are for information only

ISE: IDEALLY PLACED AT THE CENTRE OF AN ATTRACTIVE ECONOMIC ENVIRONMENT

	Ireland – an attractive economy within the Eurozon					
		Public deficit as % of GDP	Public debt as % of GDP		Strong growth expected	
Country	2017E-18E GDP CAGR ¹⁾	2016	2016	10-year Gov Bond yield ²⁾	11.7%	
	1.7%	-3.4%	96%	0.7%		
(1)	2.3%	-2.0%	130%	1.9%		
	2.9%	0.4%	62%	0.4%		
	1.6%	-2.6%	106%	0.6%		
	3.8%	-0.6%	75%	0.6%	2017F	

Strong growth expected in investment³⁾



Highly competitive economy	recognised worldwide ⁴⁾	aligned with UK	and EU embedded	
 Highly educated workforce Low corporate tax rate of 12.5%, with a comprehensive tax treaty network with 72 countries 	 #1 in Investment incentives for foreign investors #1 for Foreign investors acquiring domestic companies #1 for Readily available finance skills 	 Common law jurisdiction UK compatible regulatory regime Dual listing track record English speaking 	 EU passport Eurozone membership EU advocacy capability and influence 	

The acquisition by Euronext, enables ISE to develop its capital markets offering within a European context, leveraging its global position in funds and fixed income, the competitiveness of its domicile and its complementarity with the UK in a post Brexit environment, and reinforce Euronext's mission to power the real economy



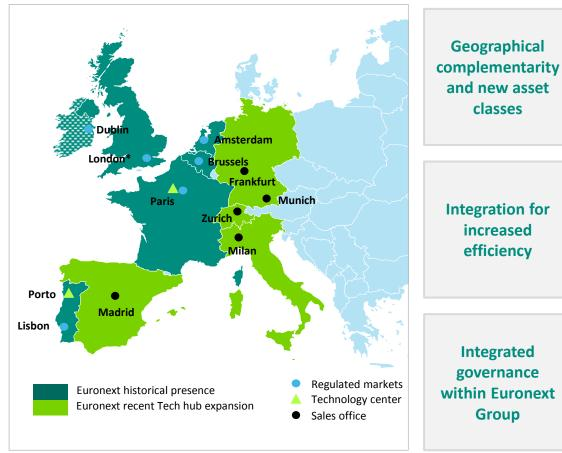
IMF, Global Prospects and Policies – October 2017 1)

As of 22/11/17 2) Goodbody 3)

4)

IMD World Competitiveness, 2016

ISE TO JOIN EURONEXT'S FEDERAL MODEL FOR FURTHER GROWTH OPPORTUNITIES AND INCREASED EFFICIENCY (1/2)



* Euronext London is recognised as a Recognised Investment Exchange (RIE) by the Financial Conduct Authority (FCA)

- Dublin to become the centre of excellence for all Euronext's group-wide activities in the listing of debt, funds and ETF securities
- Optimally placed to take advantage of opportunities that emerge from Brexit
 - Migration of ISE technology to Euronext's new proprietary trading platform Optiq™

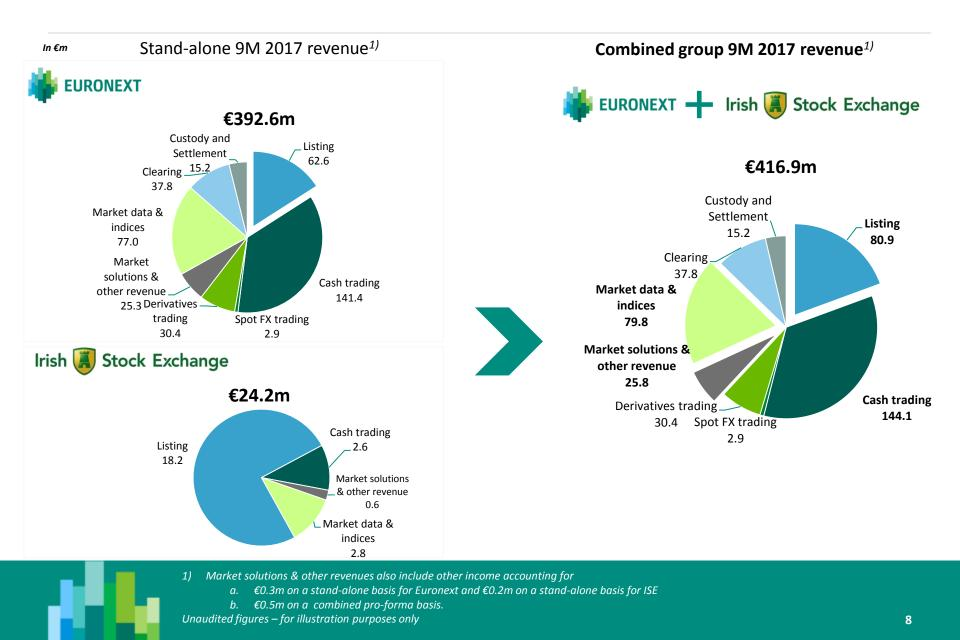
•

- Leverage of Euronext network and cross-selling opportunities
- Central Bank of Ireland invited to join Euronext College of Regulators
- Deirdre Somers (CEO of ISE) to join Euronext's Managing Board¹⁾ with group-wide responsibility for Debt, Funds listings and ETFs
- Proposal for the Chairman of ISE to join Euronext's Supervisory Board¹⁾

ISE TO JOIN EURONEXT'S FEDERAL MODEL FOR FURTHER GROWTH OPPORTUNITIES AND INCREASED EFFICIENCY (2/2)

Develop ISE's significant growth potential	 Expand ISE's membership through connection to Euronext's single pan-European trading platform Leverage macro-economic growth in Ireland with forecast GDP growth of c.3.8% 2017e-18e¹⁾ Pan EU cross selling opportunity for funds & fixed income listings New Irish-traded financial products: single stock futures, options, index derivatives Extensive corporate issuer services supporting Irish enterprise/cash equity
Additional growth opportunities for the combined Group	 Leverage the unique complementarity of the Irish market to the UK to deliver Brexit solutions Focus on ETF as an asset class. Combine ISE network, issuer/listing expertise with Euronext pan EU trading platform and innovation capability to deliver pan EU ETF Trading hub Develop an Irish agricultural commodity business by leveraging Euronext's expertise Provide ISE trading members access to global FX markets through Euronext's high-efficiency platform FastMatch Combine ISE's global position in debt listing with Euronext Synapse as a catalyst for future fixed income innovation
Expected cost synergies	 Estimated pre-tax run-rate operating cost synergies of €6m, relating primarily to: Migration to Optiq[™] – Euronext's new state-of-the-art proprietary trading platform – providing the agility and flexibility required to support ISE's strategic growth opportunities Aggregate a Pan-European offering on market data by migrating ISE's current offering onto Euronext's platform, which currently disseminates Euronext data to c.140,000 screens in over 130 countries ISE benefiting from using Euronext's support functions

9-MONTH 2017 REVENUE OF THE COMBINED GROUP



STRENGTHENING OF A MAJOR PAN-EUROPEAN PLAYER IN THE STOCK EXCHANGE INDUSTRY

- 👘	EURONEXT 🕂 Irish 🖲 Stock Exchange
Acquisition of a market leading global exchange business	 Significant opportunity to expand Euronext federal model to an attractive new Eurozone country, especially in Brexit environment Consistent with Euronext's existing strategy and support for the real economy Optimisation of Euronext's balance sheet while retaining financial flexibility
with significant future opportunities for growth as part of Euronext	 Significant expansion of members by connecting ISE to Euronext's single pan-European trading platform Optimally placed to capture opportunities that emerge from Brexit by leveraging the key benefits of the Irish market including compatibility with the UK (in particular in dual-listing), EU membership and international connectivity Euronext's core expertise, customer base, distribution channels and technology will support ISE growth initiatives
	ion of an undisputed world leader in debt, funds and ETFs listings which nbines the listing expertise of ISE with the traded markets know how of Euronext

Q&A SESSION



Stéphane Boujnah

Chief Executive Officer & Chairman of the Managing Board of Euronext



Deirdre Somers

Chief Executive Officer of the Irish Stock Exchange



Lee Hodgkinson

Head of Markets & Global Sales of Euronext



Giorgio Modica

Group Chief Financial Officer of Euronext



Appendix



KEY TERMS OF THE TRANSACTION

Consideration	 Transaction to be paid in cash at closing: €137m of enterprise value on a debt-free cash free basis Excluding existing regulatory capital requirements estimated at €21.8m
Financing	 Transaction to be funded by debt Euronext has a robust liquidity position: cash position of €140.6m, undrawn available RCF line of €250m as of 30th of September Effective use of Euronext's leverage capacity to deliver returns whilst retaining significant headroom (pro forma LTM net leverage of c.0.5x as of September 2017)
Timetable	 Closing expected in Q1 2018 subject to regulatory approvals
Financial Impacts	 Strong value proposition for Euronext's shareholders, meeting key quantitative criteria as set out at Euronext's "Agility for Growth" strategy day Recurring earnings accretion in first year Diversifies Euronext's top line with the addition of leading global businesses in debt and funds, while decreasing dependence on equity transaction volumes As part of the integration, total costs of c.€9m will be incurred in the first years of implementation, with full integration expected by 2020.

IRISH STOCK EXCHANGE FINANCIALS

€000s	FY 2014	FY 2015	FY 2016	9M 2016	9M 2017
Income statement					
Total revenue	24,922	27,782	29,440	21,406	24,249
Total operating expenses	(17,451)	(19,761)	(19,819)	(14,444)	(15,727)
EBITDA	7,471	8,021	9,621	6,962	8,522
D&A	(516)	(438)	(445)	333	212
Operating profit	6,955	7,583	9,176	6,629	8,310
Net interest income	366	186	99	77	44
Exceptional Items	(1,102)	(43)	164	136	(494)
Normalized Profit before tax	6,219	7,726	9,439	6,842	7,860
Tax expense	(897)	(1,033)	(1,453)		
Net income	5,322	6,693	7,986		
Key metrics					
EBITDA margin	30.0%	28.9%	32.7%	32.5%	35.1%
Net income margin	21.4%	24.1%	27.1%		
Effective tax rate	14.4%	13.4%	15.4%		

€000s	Dec. 2016	Sep. 2017
Balance sheet		
Property, plant and equipment	5,327	6,461
Trade and other receivables (inc. Prepayment)	5,114	4,792
Bank balances and cash	48,959	49,953
Other assets	4,820	4,817
Total assets	64,220	66,023
Trade and other payables	7,545	7,264
Deferred income	10,056	10,054
Other liabilities	261	621
Total liabilities	17,862	17,939
NCIs	10	12
Equity attributable to the owners of the company	46,348	48,072
Total shareholders' equity	46,358	48,083
Total liabilities and equity	64,220	66,023

DISCLAIMER AND CONTACTS

This presentation is for information purposes only and is not a recommendation to engage in investment activities. The information and materials contained in this presentation are provided 'as is' and Euronext does not warrant as to the accuracy, adequacy or completeness of the information and materials and expressly disclaims liability for any errors or omissions. This presentation contains materials (including videos) produced by third parties and this content has been created solely by such third parties with no creative input from Euronext. It is not intended to be, and shall not constitute in any way a binding or legal agreement, or impose any legal obligation on Euronext. All proprietary rights and interest in or connected with this publication shall vest in Euronext. No part of it may be redistributed or reproduced without the prior written permission of Euronext.

This presentation may include forward-looking statements, which are based on Euronext's current expectations and projections about future events. By their nature, forward-looking statements involve known and unknown risks, uncertainties, assumptions and other factors because they relate to events and depend on circumstances that will occur in the future whether or not outside the control of Euronext. Such factors may cause actual results, performance or developments to differ materially from those expressed or implied by such forward-looking statements. Accordingly, no undue reliance should be placed on any forward-looking statements. Forward-looking statements speak only as at the date at which they are made. Euronext expressly disclaims any obligation or undertaking to update, review or revise any forward-looking statements contained in this presentation to reflect any change in its expectations or any change in events, conditions or circumstances on which such statements are based unless required to do so by applicable law.

Financial objectives are internal objectives of the Company to measure its operational performance and should not be read as indicating that the Company is targeting such metrics for any particular fiscal year. The Company's ability to achieve these financial objectives is inherently subject to significant business, economic and competitive uncertainties and contingencies, many of which are beyond the Company's control, and upon assumptions with respect to future business decisions that are subject to change. As a result, the Company's actual results may vary from these financial objectives, and those variations may be material.

Efficiencies are net, before tax and on a run-rate basis, ie taking into account the full-year impact of any measure to be undertaken before the end of the period mentioned. The expected operating efficiencies and cost savings were prepared on the basis of a number of assumptions, projections and estimates, many of which depend on factors that are beyond the Company's control. These assumptions, projections and estimates are inherently subject to significant uncertainties and actual results may differ, perhaps materially, from those projected. The Company cannot provide any assurance that these assumptions are correct and that these projections and estimates will reflect the Company's actual results of operations

Euronext refers to Euronext N.V. and its affiliates. Information regarding trademarks and intellectual property rights of Euronext is located at <u>https://www.euronext.com/terms-use.</u>

© 2017, Euronext N.V. - All rights reserved.

Website: www.euronext.com/en/investors

Contact: Aurélie Cohen, Euronext Head of Investor Relations - ir@euronext.com - +33 1 70 48 24 17